

To Know Every Childs Story'



















where the schools and the communities are one.







- Positive Behavior Intervention Supports
 - Sandy Hook Promise
 - "Start with Hello"
 - Failure is not an option













Communication is KEY









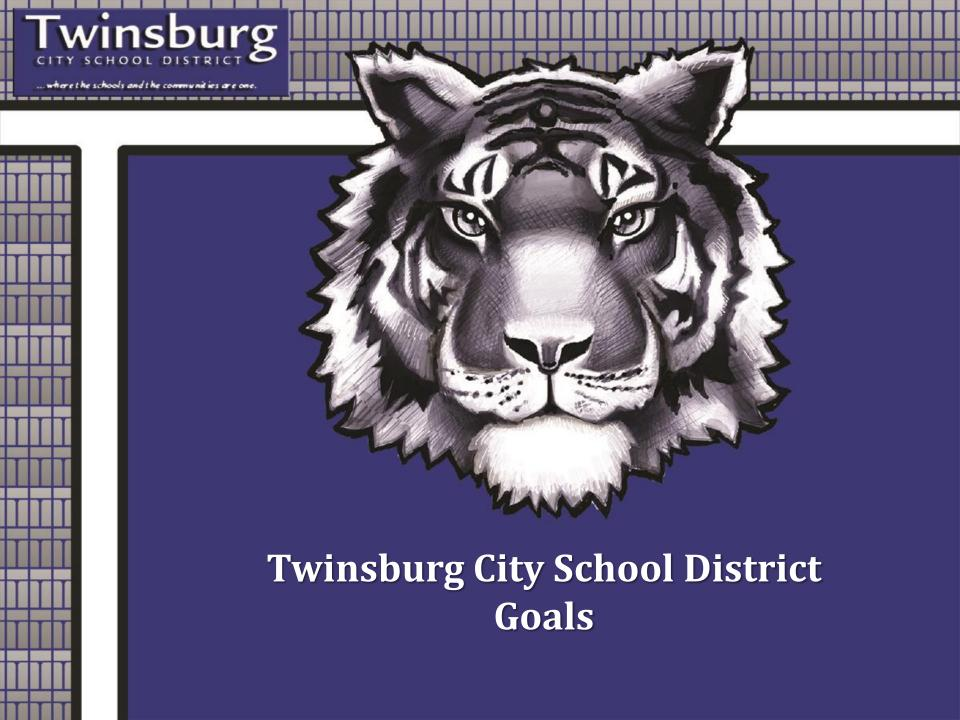
Communication is KEY





. . .follow me on Twitter @TwinsburgSupt





Goals...Our Roadmap to Success

Financial

- Fiscal Integrity
- Accountability
- Strategic Flow Chart

Student Achievement

- Academic and Social Services
- Supporting the "whole child"

Community Relations

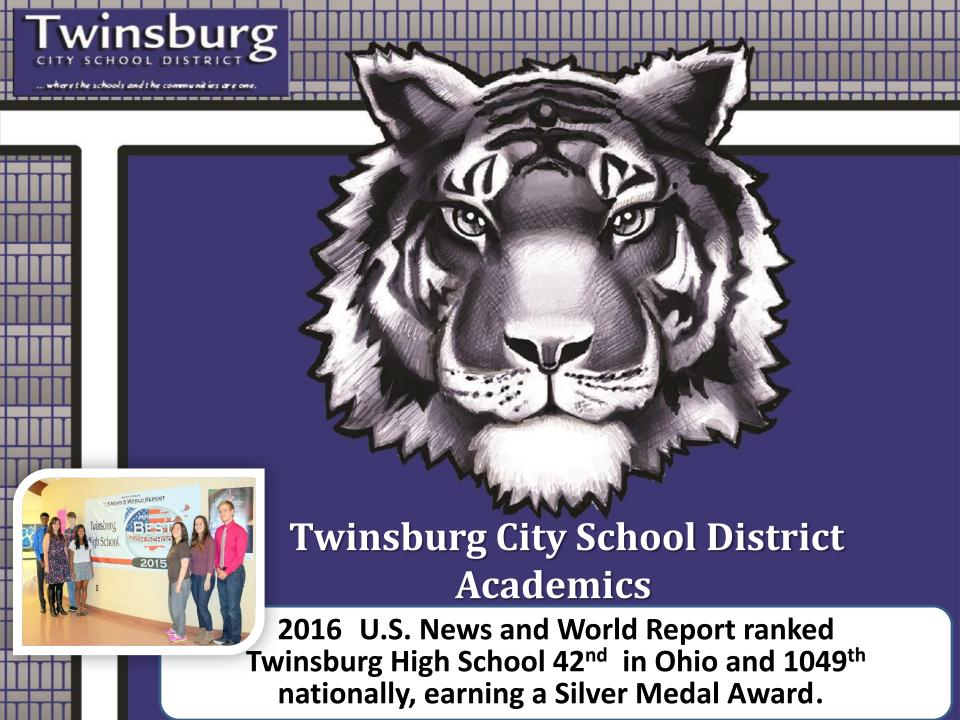
- Business Advisory Council
- Twinsburg Education
 Foundation

Facilities and Grounds

FacilitiesStrategic Plan







Academic Performance ODE District Report Card - 2014-2015

Department of Education

Performance Index = B Performance Indicators = A Gap Closing =

Progress = F

Graduation Rates = A



Twinsburg

Academic Opportunities

17 AP Courses

Full Day Kindergarten Post-Secondary Opportunities

Problem Based Learning Middle School courses for High School Credit

CVCC



Academic Intervention









The Facts...Staff

256 Teachers

12.4 % of Teachers have a Masters Degree

196 Classified Staff



25 Administrators

26 to 1

Student to

Classroom Teacher

Ratio



Twinsburg

2016 Blue Ribbon School Nominee



Samuel Bissell Elementary School





Wilcox Preschool "5 Star Rating"



Ohio's Tiered Quality Rating & Improvement System



Step Up To Quality (SUTQ) is a five-star quality rating and improvement system administered by the Ohio Department of Education and the Ohio Department of Job and Family Services





Our Students

Caucasian 61%

Asian-Pacific Islander 8.5%

African American 23.7%

Multi-Racial 6%

American Indian .1%

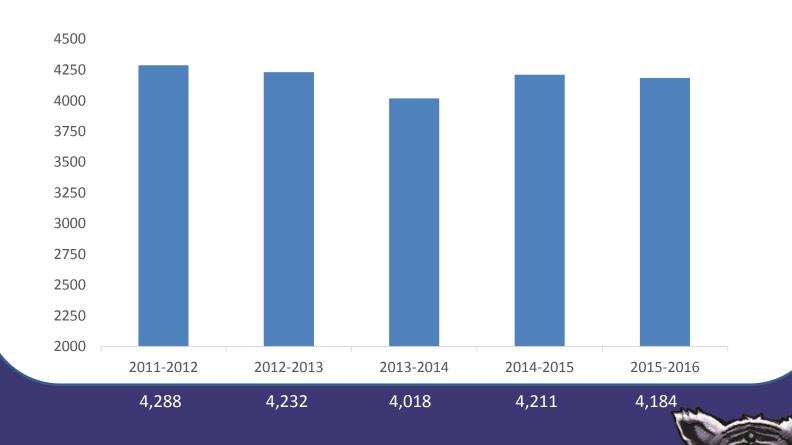
Hispanic .7%

2015-2016 School Year





PreK-12 District Enrollment





Academic Diversity



5% of students — Identified as Gifted

3% of students — English Language Learners

10.4% of students — Students with Disabilities



Twinsburg

Recognition of Our Teachers

Mr. Matt Socrates

Cleveland Plain Dealer Crystal Apple Award

Ms. Nancy Drain, Ms. Julie VanDiest, Ms. Kelly Reich, Ms. Allison Doyle, and Ms. Shirley Browning

Twinsburg Police Association Teachers of the Year

Ms. Mary Bilinski Twinsburg Rotary Teacher of the Year












Our Graduates Are Well-Prepared

Twinsburg High School Class of 2015


- 324 Graduates
- Over \$7.0 million in scholarships awarded
- 115 Academic Diplomas with Honors
- 3 National Merit Finalists
- 6 National Merit Commended
 Students







District Finances ...Revenue IMPACT



HB 66 permanently eliminated the Tangible Personal Property tax (25% of the district's revenue)

- TPP was a locally controlled tax
- However, it was temporarily replaced with the State controlled CAT tax (Commercial Activities Tax).

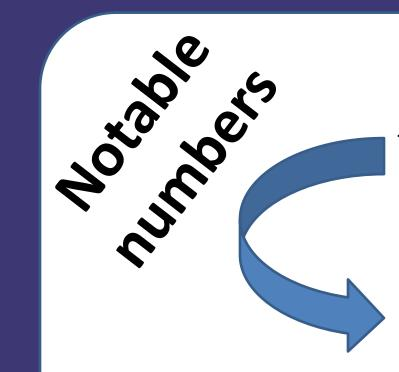




4 Notable 16

- ✓ HB66 Elimination of TPP
 - \$9.8 million dollar annual loss in revenue
- 4.9 mill Operating Levy, 2012
- ❖ 6.9 mill Renewal Levy, 2013
- Levy renewal cycle will soon be determined





✓ Loss of Revenue

Charter Schools

- FY15 = \$261,802
- Since 2001 = \$2,722,917




Notable Residence of the second secon

- ✓ Ranked as the **3**rd largest employer in the City of Twinsburg
- ✓ \$10,445 Cost Per Pupil
- Sustaining the Operational Change Plan







Safety: A Top Priority Simulated Safety Drill















Tiger Stadium: Turf Project







Technology

- Updated computer labs
- Updated classroom teacher computers
- Google Apps for Education
- STEM Focused Pre-Engineering class











Serving Up Healthy Options




193,284 lunches

34,246 breakfasts

16% eligible for free lunch/breakfast

3% eligible for reduced lunch/breakfast

Breakfast and Lunch for Our Tigers





Going the Extra Mile....

Daily we:

- Safely transport3,178 students
- Travel an estimated2,600 miles
- Utilize 33 buses and3 vans





Moving the District Forward

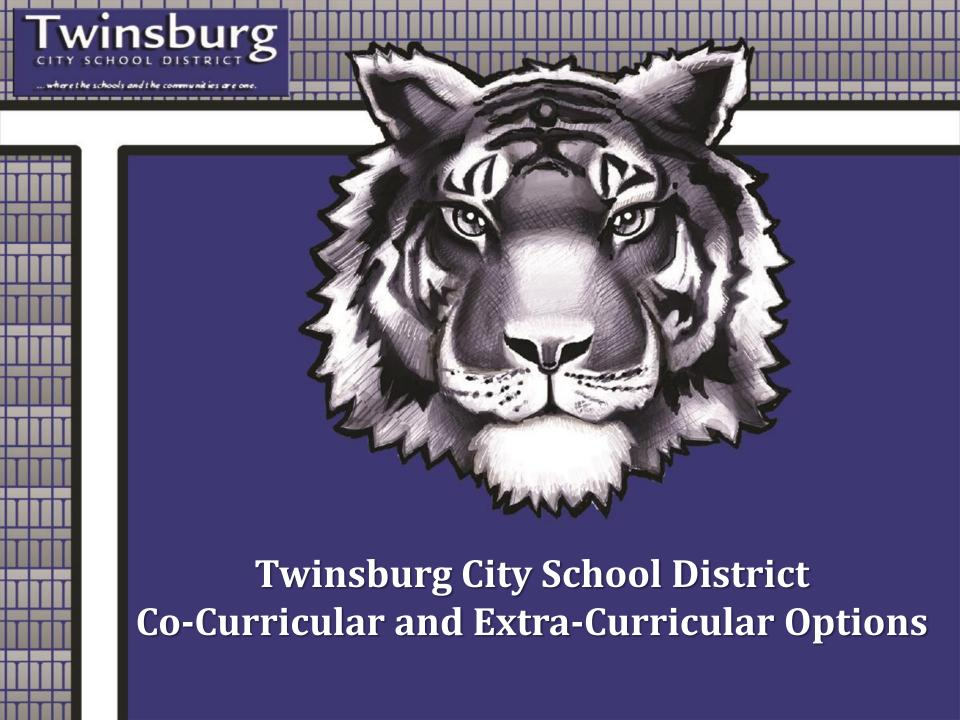
While at school...keeping our students and staff ...Warm, Safe and Dry

Facilities Strategic Plan

- Immediate Needs
- Long-Term Goals







Student Leadership Opportunities

Percentage of students participating in activities outside of the classroom:

Grades 9-12 63.7%

Grades 4-8 58.2%







Our Athletes are Focused





- 24 Competitive Teams offered at Twinsburg High School
- Fall Athletes: 3.36 GPA
- Winter Athletes: 3.27 GPA
- Spring Athletes: 3.41 GPA
- State Contenders
 - Madi Posk, Diving
 - THS Lady Bowlers
 - Cheerleaders



Twinsburg

Our Athletes are Focused





- 16 Competitive Athletic Teams offered at R.B.
 Chamberlin Middle School
- 8th Grade Boys' Basketball Team
 - Undefeated Season
 - Suburban League
 Champions
- 25% of all R.B. Chamberlin students are on the track team











Instrumental Music







Award-Winning Show Choirs

Great Expectations and Mood Swingers













Award-Winning RBC Singers










Visual Arts

- Northeast Central Ohio Scholastic Art Competition Winners
- Cleveland Clinic eXpressions Art Program
- Ohio Governor's Youth Art Exhibition Regional Winners
- Ohio House of Representatives Student Art Exhibition District Winner







1st Annual Senior Citizen Bus Tour





Father/Daughter Dance George G. Dodge Intermediate School











Twinsburg Cost of Freedom 2015





Twinsburg Cost of Freedom 2015





Tiger Parents Support Our Students

- Twinsburg Athletic Boosters
- Twinsburg Band Boosters
- Twinsburg Orchestra Boosters
- Twinsburg Vocal Music Boosters
- Twinsburg District PTA
- Wilcox Primary PTA
- Samuel Bissell Elementary PTA
- George G. Dodge Intermediate PTA
- RBC/THS PTA





PAWS on Child Hunger

In partnership with....
The Emergency Assistance
Center and Twinsburg PTA's



Serving students at Wilcox Primary School, Samuel Bissell Elementary School and George G. Dodge Intermediate School





